RICOH Pro 907EX/1107EX/1357EX

Digital Imaging System

Maximum Efficiency,

Production-Class Performance





RICOH Pro 907EX/1107EX/1357EX

Exceptional uptime and flexibility for production workflow. Depend on the RICOH® Pro 907EX/1107EX/1357EX digital imaging systems to deliver the speed, flexibility and failsafe reliability you need to maximize productivity in production-grade environments. Whether you need to add capacity for commercial or corporate production, these powerful systems deliver precise black & white output at speeds up to 135 pages-per-minute with versatile inline finishing. So you can turn jobs faster, increase efficiency and consistently exceed customers' expectations.



EfficiencyProductivityUptimeSpeed

Unbeatable Reliability

Designed to run without interruption, the RICOH Pro 907EX/1107EX/1357EX ensure maximum uptime for high-volume copying, printing and scanning.

- Expect reliable operation during peak production, plus outstanding long-term reliability.
- Identify and correct multiple-sheet feeding, with an innovative ultrasonic sensor that improves detection accuracy.
- Use a wider range of stocks, from thin (40 g/m²) to thick (300 g/m²) with the Air Assist feature on the DLT/LCT. It uses precise airflow to ensure fast, error-free media handling.
- Minimize downtime with Trained Customer Replaceable Units (TCRUs), which can easily be replaced by trained users without making a service call.



Not only are these systems among the fastest in the market, they are equipped with the capabilities you need to maximize throughput and productivity.

- Process large or complicated files significantly faster with a 1.4 GHz CPU.
- Expect faster performance from the enhanced memory architecture, including 512 MB RAM standard (upgradeable to 1.5 GB) and a 320 GB Hard Disk Drive.
- Complete high-volume runs of large, multi-page documents without pausing to reload trays with the virtually limitless media supply.
- Expand in-house capabilities and reduce outsourcing by handling a wider variety of media sizes (up to offset-sized 13" x 19.2") and stocks (up to 300 g/m²).

Flexible Finishing

Create an incredible variety of professionally finished documents without losing valuable production time.

- Produce captivating booklets with a high-performance finisher that offers 100-Sheet stapling in two positions, 20-Sheet saddle-stitching, trimming and hole punching at speeds up to 135 pages-per-minute with extremely accurate registration.
- Give customers even more options with a new Multi-Folding Unit that offers six patterns, including Z-Fold, Half-Fold, Letter Fold-in, Letter Fold-out, Double Parallel Fold, and Gate-Fold.
- Take on high-volume finishing jobs with the High Capacity Stacker, which stacks up to 5,250 sheets. Connect two in tandem for 10,250-Sheet capacity. A roll-away cart makes it easy to transport output for nearline finishing.
- Ricoh's Ring Binder Unit produces ready-to-distribute, ring-bound booklets that are seamlessly punched and bound completely inline.
- Create perfect-bound books up to 400 pages (duplex), such as technical manuals, training materials and operation guides, with the inline Perfect Rinder
- Significantly reduce labor costs when printing bound books with the GBC StreamPunch™ III, which offers inline punching in a variety of patterns.



Inline ring binding eliminates the time and expense of inserting binding elements off-line, dramatically reducing labor costs.



Enable your customers to choose from a full menu of folding options with the versatile Multi-Folding Unit.



Produce perfect-bound books at the touch of a button, up to 200 sheets (400 pages in duplex mode) with one- or three-edge knife trimming for an attractive finish.

CopyScanPrintFinish

Simple, Easy Operation

The RICOH Pro 907EX/1107EX/1357EX systems are designed to ensure intuitive, fast-paced operation in the face of demanding workloads.

- Find copy/scan features quickly with the Super VGA Color Touch Panel Display's large graphics, intuitive menus and tilting screen for convenient viewing.
- Eliminate errors by previewing and approving thumbnails of scanned documents before final output or distribution via Scan-to-Email or Scan-to-Folder.
- Perform administrative tasks remotely with Web Image Monitor, a utility that allows you to check supply levels, change print queues and adjust settings.
- Report usage meter data automatically with the Ricoh @Remote Intelligent Remote Management System, which facilitates remote device management.
- Promote multitasking and minimize time spent at the system with high-speed scanning—up to 80 sides-per-minute for black & white and color images.

Essential Security Tools

Protect sensitive customer documents and the system itself from unauthorized use with advanced security features.

- Confirm the identity of individuals prior to system access with internal and external authentication, including options for Windows and LDAP.
- Control which features authorized users can employ via access restriction.
- Protect data from interception, analysis and tampering with encrypted transmission supported by Secure Socket Layer (SSL) technology.
- Overwrite latent hard drive data automatically after every copy, print and scan job with the optional DataOverwriteSecurity System (DOSS).
- Prevent Denial of Service (DoS) attacks, reduce the risk of virus relay and defend against user name/password theft with the Network Protocol On/Off function.
- Embed an invisible masking pattern in originals that shows up if unauthorized users attempt to copy or scan documents on any system with this same feature.

The Total Green Office Solution

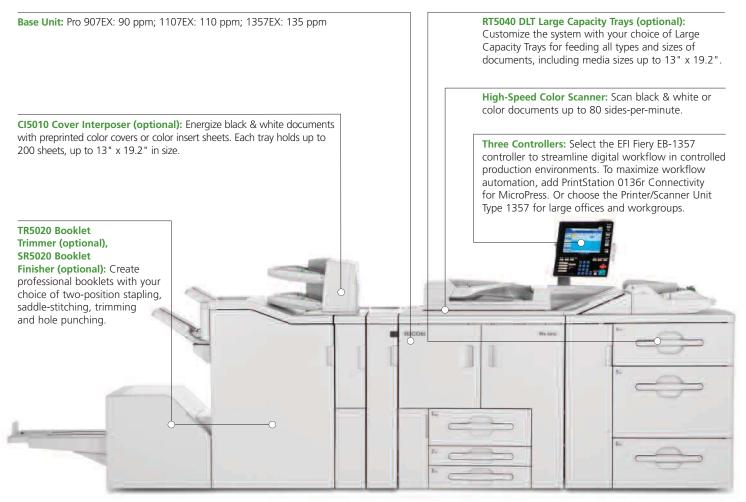


RICOH



Ricoh continues its long-standing commitment to developing office solutions with environmentally friendly and superior energy- and supply-saving features, without compromising productivity.

QualityDurabilityFlexibilityWorkflow




RB5000 Ring Binder (optional/not shown): Produce finished ring-bound books completely inline. Users can even open the binding to insert or remove pages at will.

SR5000 Finisher (optional/not shown): Staple up to 100 sheets in multiple positions with a 3,000-Sheet Finisher.

SK5010 High Capacity Stacker (optional/not shown): Accept high-volume finishing jobs without hesitation. This stacker holds up to 5,250 sheets and can be connected to a second stacker to hold up to 10,250 sheets.

FD5000 Multi-Folding Unit (optional/not shown): Meet a wide range of folding requirements with the versatile Multi-Folding Unit.



The Air Assist feature uses controlled airflow to handle a wider range of media stocks—from very thin to very thick—with high reliability.

Note: Available on DLT/LCT



All systems feature Trained Customer Replaceable Units (TCRUs), which trained operators can replace quickly to maximize uptime without calling for service.

RICOH Pro 907EX/1107EX/1357EX

System Specifications

General Specifications

Less than 360 seconds Trays 1, 2, 3: 14 lb. Bond Warm-Up Time Media Weights 80 lb. Cover (52-216 g/m²) LT LCT Trays 4, 5: 14 lb. Bond -80 lb. Cover (52-216 g/m²) LT LCT Tray 6: 14 lb. Bond – 60 lb. Cover (52-163 g/m²)

DLT LCT Trays 4, 6: 14 lb. Bond – 90 lb. Cover (52-256 g/m²)
DLT LCT Tray 5: 11 lb. Bond – 100 lb. Cover (40-300 g/m²)

3,000 sheets Standard Media Capacity

Tray 1: 2 x 1,000-Sheet Tray Tray 2: 1 x 500-Sheet Tray Tray 3: 1 x 500-Sheet Tray 208 – 240V, 50/60 Hz, 20A (dedicated outlet)

Dimensions (WxDxH) 34.3" x 33.9" x 58.2"

System Specifications

Power Requirements

Speed Pro 907EX: 90 pages-per-minute Pro 1107EX: 110 pages-per-minute Pro 1357EX: 135 pages-per-minute

5.5" x 8.5" to 13" x 19.2" Throughput Size Reduction/Enlargement 25% - 400% (1% increments)

System Accessories

100-Sheet Automatic Document Feeder (Standard)

11 - 34 lb. Bond (simplex) Original Media Weights 14 - 28 lb. Bond (duplex)

RT5030 LT Large Capacity Tray (Optional)

5.5" x 8.5" to 8.5" x 11" Tray 4: 1,000 sheets Media Sizes Supported Media Capacity Tray 5: 1,000 sheets

Tray 6: 2,550 sheets Media Weights Trav 4/5: 14 lb. Bond - 80 lb. Cover

Tray 6: 14 lb. Bond - 60 lb. Cover Dimensions (WxDxH) 21.2" x 28.7" x 38.6"

RT5040 DLT Large Capacity Tray (Optional)

Media Sizes Supported x 8.5" to 13" x 19.2" Tray 4: 1,000 sheets Media Capacity

Tray 5: 2,000 sheets Tray 6: 1,000 sheets

Media Weights Tray 4/6: 14 lb. Bond - 90 lb. Cover Tray 5: 11 lb. Bond - 100 lb. Cover 34.6" x 28.8" x 38.6"

Dimensions (WxDxH)

SR5000 Finisher with 100-Sheet Stapler (Optional) Media Weights

Sheet Stapler (Optional) Proof Tray: 16 lb. Bond – 80 lb. Cover Shift Tray: 14 lb. Bond – 100 lb. Cover Z-Folding: 18 – 20 lb. Bond 3,000 sheets (8.5" x 11") 1,500 sheets (8.5" x 14"/11" x 17") Shift Trav

1,000 sheets (13" x 19.2") 500 sheets (8.5" x 11" or smaller) 250 sheets (8.5" x 14" or larger)

Proof Tray Staple Capacity 100 sheets (based on 20 lb. Bond)

Z-Folding 10 sheets 2 or 3 holes 31.5" x 28.7" x 38.6" Hole Punching Dimensions (WxDxH)

CI5010 Cover Interposer (Optional)
Media Sizes Supported 5.5" x 8.5" to 13" x 19.2" 2 x 200 sheets Media Capacity 17 - 58 lb. Bond/80 lb. Cover Media Weights Dimensions (WxDxH) 27.9" x 28.7" x 50'

BY5000 Multi Bypass Tray (Optional)

500 sheets (based on 8.5" x 11") 5.5" x 8.5" to 12" x 18" (RT5030) Media Capacity Media Sizes Supported 5.5" x 8.5" to 13" x 19.2" (RT5040)

PU5000 Punch Unit (Optional)

Punch Type 2 or 3 holes (user-selectable) Weights Punched 16 lb. Bond - 90 lb. Index

RB5000 Ring Binder (Optional)

Media Sizes Supported 8.5" x 11" (LEF only) Maximum Capacity 100 sheets/booklet 50-Sheet/100-Sheet Ring Sizes Supported

20 – 40 lb. Bond, 50 – 80 lb. Cover 34.2" x 28.7" x 38.5" Media Weight Punched Dimensions (WxDxH)

120V, 60Hz Power Requirements **GB5000 Perfect Binder (Optional)**

Maximum Capacity 200 sheets (400 pages in duplex mode, 80 g/m²) Body: Width 10.11" – 12.59", Length 7.16" – 9" (20 – 40 lb. Media Sizes Supported

Bond, 50 – 60 lb. Cover) Cover: Width 10.11" – 13", Length 14.3" – 19.20"

– 40 lb. Bond, 50 – 100 lb. Cover)

Finished Booklet Size: Width 7.9" – 11.7", Length 5.5" – 8.5" 42.91" x 31.14" x 54.60" Dimensions (WxDxH) 2 x 200 sheets Interposer Trav Power Requirements 200 - 240V, 50/60 Hz

GBC StreamPunch III (Optional)

Customer-replaceable die sets 8.5" x 11", long edge feed 12" x 28.5" x 38.5" Punch Type Media Size Supported Dimensions (WxDxH)

SR5020 Booklet Finisher (Optional)

Media Sizes Supported Media Weights Up to 13" x 19.2"

Proof Tray: 14 – 40 lb. Bond, 50 – 80 lb. Cover, (without Z-Folding) Shift Tray: 14 lb. Bond – 100 lb. Cover (without Z-Folding),

18 – 28 lb. Bond (Z-Folding) Stacking Capacity Proof Tray: 250 sheets (letter or

smaller)

50 sheets (8.5" x 14" or larger) Shift Tray: 2,500 sheets (8.5" x 11" LEF) 1,500 sheets (letter SEF, 11" x 17" SEF)

1,000 sheets (13" x 19.2" or smaller) 500 sheets (5.5" x 8.5" LEF) 100 sheets (5.5" x 8.5" SEF) 30 sheets (Z-Folding media) 100 sheets (8.5" x 11", (80 g/m²)

50 sheets (8.5" x 14" or 11" x 17" (80 g/m²) Media Size: 8.5" x 11" - 13" x 19.2"

Media Weight: 18 – 24 lb. Bond Staple Position: Center 2 position Staple Capacity: 20 sheets

(18 – 20 lb. Bond), 15 sheets (20 – 24 lb. Bond)

Hole Punching (optional) 2 or 3 holes

FD5000 Multi-Folding (Optional)

Staple Capacity

Saddle-Stitch

Copy Dimensions (WxDxH) 18.3" x 28.7" x 38.6"

120V, 60HZ Power Consumption

Z-Fold, Half-Fold/Print inside. Half-**Folding Patterns** Fold/Print outside, Letter Fold-

in/Print inside, Letter Fold-in/Print outside, Letter Fold-out, Double Parallel/Print inside, Double Parallel/Print outside Gate-Fold/ Print inside, Gate-Fold/Print

outside 8.5" x 11" – 13" x 19.2" Media Sizes Supported

TR5020 Booklet Trimmer (Optional)
Dimensions (WxDxH) 43.9" x 35" x 21.9"

Power Consumption 120V, 60Hz Trimming Type One side edge Trimming Capacity 40 sheets after folding Media Sizes Supported 5.5" x 8.5" - 13" x 19.2"

RT5040 DLT/A3 Tray Kit* (Optional) Dimensions (WxDxH)

19.5" x 21" x 6.9" 8.5" x 11", 8.5" x 14", 11" x 17" Media Sizes Supported

1.000 sheets Media Capacity

اربت عامی این sneets *This option is put on the Tandem LCT in Tray 1 of base unit and can feed DLT or A3 media

SK5010 High Capacity Stacker* (Optional)

35.4" x 38.6" x 28.7" Dimensions (WxDxH) 120V, 60Hz Power Consumption Proof Tray & Shift Tray: Up to 13" x 19.2" Media Sizes Supported

Media Weight 14 lb. – 100 lb. Cover Proof Tray: 250 sheets Shift Tray: 5,000 sheets (output Stack Capacity

jogger standard)

Roll-Away Cart One included (second one optional) *Decurl Unit must be connected when Large Capacity Stacker is configured

DU5000 Decurl Unit (Optional)

6.7" x 28.7" x 39" Dimensions (WxDxH) Power Consumption From mainframe Decurl Function Pressure Adjustment: 5 steps

Printer Specifications

Intel Pentium M 1.4 GHz Memory 512 MB standard 1.5 GB (standard + Printer/

Scanner Unit) 320 GB (320 GB x 1) **HDD** Capacity Drivers / PDL

RPCS, PCL5e/6 Optional: Adobe® PostScript 3™, Genuine IPDS

Print Resolution 1200 dpi (max.) PCL: TrueType: 45 Intellifonts, 13 **Fonts**

International Fonts

Optional: PS3: 136 Adobe Type 1 Standard Connectivity 100Base-TX/10Base-T Ethernet,

USB 2.0

Optional Connectivity* IEEE 1284, IEEE 802,11a/b/g Wireless LAN, Bluetooth, 1000Base-T

TCP/IP, IPX/SPX, AppleTalk Windows 2000, XP, Vista, Server Network Protocol Operating Systems 2003, Server 2008 Mac OS 8.6 – 9.2.X (OS X Classic)

Mac OS 10.1.X – 10.4.X Max OS 10.5.X Web Image Monitor, Web **Utilities Supported**

SmartDeviceMonitor, SmartDeviceMonitor, Printer Utility

for Mac, PDF Direct Printing (through DeskTopBinder), DeskTopBinder

Printer Options IEEE 1284 Interface

IEEE 802.1a/b/g Wireless, Interface Gigabit Ethernet, Bluetooth

Interface

*Only one of these options can be installed at one time

Scanner Specifications (Standard)

Scan Speed 80 spm in black & white or color Optical Resolution 100/150/200/300/400/600 dpi

TWAIN Resolution 100-1200 dpi TIFF/JPEG/PDF and High File Formats Compression PDF

Scan-to-Email

SMTP Gateway and TCP/IP Requirement

Registered E-mail Addr. 2,000 Maximum Addresses/Send 500 Address Support via LDAP 100 addresses

Scan-to-Folder

Protocol Support SMB/FTP/NCP Resolution

100/150/200/300/400/600 dpi Client Folders Per Send 50 (max.)

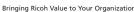
File Types Supported

Single Page TIFF/JPEG/PDF, Multi-Page TIFF/PDF, High Compression

For maximum performance and yield, we recommend

using genuine Ricoh parts and supplies





Bringing Ricoh Value to Your Organization
Ricoh technology offers a diverse portfolio of solutions to help your organization stay competitive an
move ahead. Let Ricoh show you how to empower your business to improve critical processes, keep
information secure, ensure compliance and promote environmental sustainability while reducing the
total cost of ownership.

















