

2404WD/2406WD Wide Format



Fully featured wide format digital imaging.

SaVIN



Wide format flexibility in a single compact unit

When you think of wide format document production, the words "small space" don't usually come to mind. Until you discover the Savin 2404WD/2406WD wide format systems. Digital imaging technology means you can securely print, copy, scan, distribute and archive with one surprisingly compact unit.

Saving space is great. Saving time is even better. Improve turnaround time when you output documents at a quick 4 or 6 D-size prints-per-minute—a mere fraction of the time it would take a traditional wide format ink jet plotter or analog copier to produce a single document.



The large, backlit, easy-to-read control panel puts extensive capabilities at your fingertips.

Step up to simplicity

For all of their advanced capabilities, the Savin 2404WD/2406WD systems are refreshingly easy to use.

- Produce and distribute documents quickly and easily using the large, backlit control panel with two types of displays—simple and even simpler.
- Handling awkward wide documents is simple with multiple input and output choices.
- Change paper in a snap thanks to the industry's easiest front-loading paper roll trays and flanges, and optional paper cassettes.
- Increase copy/scan/print productivity by editing documents or stamping them with the dates, page numbers or other data prior to filing or retrieving documents for reprinting.

Put quality close at hand

Why rely on costly, time-consuming outsourcing? The Savin 2404WD/2406WD systems bring high-quality production in house and under your control.

- Produce crisp, clear black & white documents with 600 dpi resolution.
- Create vivid details and fills with 256-grayscale levels.
- Print copies that have the quality of an original.
 Simply select the type of the original—Text/Photo,
 Drawing or Special—and the Savin 2404WD/
 2406WD systems automatically adjust to produce sharp, clear reproductions.

www.savin.com

Expand your printing capabilities

The Savin 2404WD/2406WD systems give you the choice of two controller options, so you can configure the system to meet the specific needs of your operation.

Embedded Printer Controller Option

- Maintain a small, single footprint and easily handle the most common file formats with the embedded printer option. This is a simple solution for smaller architectural or engineering firms and workgroups.
- Simply and easily print HP-GL 1/2, TIFF, CALS and PDF file formats, and define print output parameters.
- Combine documents from different applications, and manage, distribute and retrieve documents without having to open specific applications.
- Check toner and paper levels, change print queues, merge jobs, receive e-mail error notifications, and more right from your desktop using the WebImageMonitor utility.
- Web Printing allows job building from a variety of files and directories.
- Print to Document Server to build job sets from prints, copies and scans—remotely or at the system.

External RW-3600 Printer Controller

- Operate with maximum speed, advanced capabilities and the flexibility to print directly from CAD, Windows, Mac, Unix and AS/400 operating systems; the optional RW-3600 controller is an ideal network solution.
- Print a wide variety of advanced file formats including HP-GL, HP-GL2, HP-RTL, TIFF, Calcomp906/907, WMF, BMP, CALS, T6X, CIT, PCX and RLC.
- Scan-to-DWF and output DWF documents with the DWG/DXF/DWF option without having to use AutoCAD.
- Create advanced job submission parameters, including adjusting pen widths and adding stamps.
- Use the optional PLOTBASE and PLOTCLIENT server software to:
- Print documents up to 49 feet long.
- Plot drawings directly to the Savin 2404WD/ 2406WD systems, eliminating the need to print on slow, costly inkjet plotters.
- Prioritize print jobs automatically from multiple users across your organization.
- Manage usage by account for unlimited client seats.
- Offer your clients the convenience of transmitting print jobs from remote locations using the Internet via PLOTCLIENT Web.

Choose the scanning option that's right for you

Dramatically improve productivity and reduce costs with your choice of scanning options.

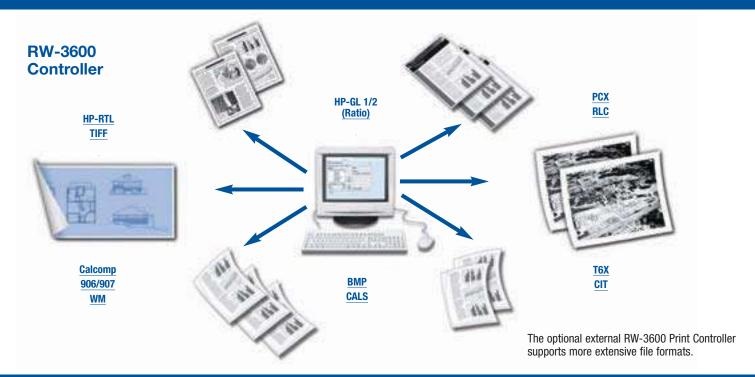
Embedded Scanner with GW Architecture

- Maintain a small footprint and gain the capability of previewing up to a 12" x 18" image prior to transmission.
- Scan-to-Email: Eliminate postage and overnight delivery costs by scanning documents and instantly e-mailing them anywhere in the world. Access unlimited e-mail addresses directly from your company's address book to simplify the process even further.
- Scan-to-Folder: Save space and time by converting paper copies to electronic files and store them on the hard drive.
 Designated network users can easily find, retrieve, access, review and update the files.
- Scan-to-FTP: Send large files quickly when you bypass the mail server.
- Scan-to-URL and Scan-to-NCP (Novell protocol): Reduce network congestion with Scan-to-URL and Scan-to-NCP, which e-mails a URL or NCP link to access a document rather than sending an entire file; documents are available for remote Web retrieval 24/7 by authorized users.

Embedded Print Controller



COMPACT > VERSATILE > FAST > SECURE > PRODUCTIVE >



RW-3600 Controller with Scan Option

Take productivity to a whole new level with the RW-3600 Controller Scan Option which offers advanced capabilities that let you:

- Instantly view full images for quick cleanup or more extensive image editing and merging.
- Add documents to job sets anywhere in any directory with the "drag and drop" feature.
- Capture metadata at the time of scanning for easy lookup and retrieval.
- · Scan to DWF, PDF, multi- and single-page in a number of raster file formats.

Store, access and edit with ease

Maximize storage, minimize effort and realize savings with the Savin 2404WD/ 2406WD systems' innovative Document Server.

 Quickly and easily store documents on the standard 80 GB hard drive Document Server for up to 180 days. And, instantly access documents, work files and projects in progress from the Savin 2404WD/2406WD systems directly or from your PC.

Put an emphasis on security

Safeguard proprietary company information and maintain client confidentiality with some of the industry's most robust security enhancements.

- Keep files secure with Windows Authentication, which requires user names and passwords to print specific files.
- Prevent attempts to intercept data during transmission using the data encryption tool.
- Eliminate the possibility of recreating data from the unit's hard drive with the optional data overwrite feature.


Your Environmental Partner

Savin continues its long-standing commitment to developing office solutions with environmentally friendly and superior energy- and supply-saving features, without compromising productivity, including:


- · Quick Start-Up (QSU) Technology
- Power-Saving Sleep Mode
- Duplex and Combine Copy Modes
- Toner Recycling
- Low Noise Levels
- Minimal Ozone Emissions
- Restriction of Hazardous Substances Compliant (RoHS)













2404WD/2406WD SPECIFICATIONS

VERSATILE > FAST > SECURE > PRODUCTIVE > COMPACT >

ENGINE

Configuration

Copy/Printing Process Paper Source

Desktop Electro-photographic printing 1 or 2 roll paper cassette drawer

Synchronized, preset cut, variable

(optional)

Paper cassette tray (optional) Warm-Up Time Less than 120 Seconds First Copy 34 seconds (E-Size) 2406WD: 6 cpm; 3.14 ips (D-Size) Copying Speed

2404WD: 4 cpm; 2.36 ips (D-Size) Resolution 600 dpi x 600 dpi 256 levels

Grayscale Grayscale Printing 2 levels Reduction/Enlargement

18 presets; 25% to 400% by 0.1% increments 1 to 99 (ten key input)

Multiple Copies **Cutting Method**

Standard Memory 1 GB (Shared with Copy/Printer/ Scanner applications)

Standard Hard Drive

PC Interface Standard connection to external PC for RW-3600 controller Maximum: 36" x 590" (49 ft.); Minimum: 8.5" x 8.5"; Original/Copy Size

36" x 78" bypass Top; Top Rear (curled); Rear Original Exits Copy Exits Top: 50 Sheets (Plain Paper D-size

Bottom: 40 Sheets (Plain Paper D-size LEF) 120V 15A 60Hz

235 lbs

42.5" x 25" x 22'

Power Source Dimensions (WxDxH) Weight

COPIER FEATURES

- Standard Document Server: Store, Copy, Print or Scan Documents
- · Drawing Mode (Default), Text Mode, Text/Photo Mode; Other Modes, Photo Mode, Generation Mode, Pasted Original Mode, Background Line Mode
- Auto Paper Selection (APS)
- · Cut Sheet Tray (Option)
- Job Program (Up to 10 Jobs)
- Job Interrupt
- · Auto Reduce/Enlargement, User Auto Reduce/Enlargement, Preset Reduce/Enlargement, Zoom, Size Magnification, Directional Magnification, Directional Size Magnification, Fine Magnification
- · Image Overlay, Format Overlay, Negative/Positive, Mirroring, Double Copy, Combine
- Stamping
- Electronic Sort
- · Preset Stamps, User Preset Stamps, Date Stamp, Page Stamp

COPIER OPTIONS

Rear Stacker Paper Cassette Tray Roll Feeder Table

Up to 20 D-size sheets Adjustable up to 12" x 18". Holds up to 250 sheets (17 lb. - 22 lb.) 1 or 2 roll feeder options; holds rolls 36" x 590" (49') Dimensions (WxDxH): 42" x 28.3"

Weight: 154 lbs. (1 roll); 158.7 lbs. (2 rolls)

Roll Holders

2 holders, 36" x 590" (49'): max. roll diameter 6.88

EMBEDDED PRINTER CONTROLLER (Option)

Controller Board Print Speed

Print Resolution

Auto Paper Select

Output Tray Select
 Locked Print

Roll Select

• Sample Print

Border Setting

Pen SettingLanguage Setting

• On-line Help Menu

Document Server

Controller Board

Scan Resolution

Scanner Features

Scan Speed

Transparency Mode

EMBEDDED SCANNER (Option)

Embedded 2404WD: 4 ppm D-size LEF,

2 ppm E-size SEF 2406WD: 6 ppm D-size LEF, 3 ppm E-size SEF

600 dpi

EMBEDDED PRINTER CONTROLLER FEATURES

Media Selection

• Limitless Paper Feed

Multiple Print Sets

. Set X and Y Axis

Magnification

Mirror Setting

Stamp Setting

Embedded

Up to 600 dpi

Scan-to-Email

Scan-to-Folder

Scan-to-URI

Scan-to-NCP

TWAIN Scanning

TIFF, PDF, JPEG

Set Up Launcher

Combine Images

Remote Print Via Internet

2404WD: 4 spm D-size (2.36 ips)

2 spm E-size

2406WD: 6 spm D-size (3.14 ips)

3 spm E-size

Data Overwrite Security

80 GB (Shared with other applications such as Copy/Scanner)

RPCS, PS3 emulation, HDI Supported Drivers HP-GL1/2, HP-RTL, TIFF, CALS, PDF Supported File Formats Network Protocol TCP/IP, IPX/SPX, AppleTalk

RW-3600 PRINT CONTROLLER FEATURES

- Auto Paper Select
- Roll Select
- Image Rotation
- . Multiple Print Sets
- Sample Print
- Border Setting
- Pen SettingLanguage Setting
- Online Help Menu
- Document Server

- Media Selection
- · Limitless Paper Feed Output Tray Select
- Locked Print
- Magnification
- Mirror Setting
- Stamp Setting
- Set Up Launcher
- · Combine Images
- Remote Print Via Internet
- Priority/Account Printing Simultaneous Scanning and Printing • Print Queue Management

RW-3600 SCANNER (Option)

Controller Type Maximum Continuous Scan Speed

File Format

Resolution

External PC Server 2404WD: 6 spm D-size SEF (200 dpi,

1 bit)

2406WD: 6 spm D-size SEF (200 dpi,

1 bit)

Resolution 150 - 600 dpi

(1200 dpi with enhancement) 8.26" x 11.6" – 36" x 11.8' 36" x 19.2' with SP setting Scan Size

36" x 49.2' with SP setting TIFF (single/multi page,

uncompressed/G3/G4), T6X, BMP, RLC.

HP-RTL, PCX, CALS1&2 Options: PDF (single/multi page), DWF

Scanner Software SCANTOOL software Controller Type Same as printer controller spec.

Maximum Continuous 2404WD: 4 spm/A1SEF, D-size SEF Scan Speed (200 dpi, 1 bit)

2406WD: 6 spm/A1SEF, D-size SEF (200 dpi, 1 bit)

150 - 600 dpi

(1200 dpi with enhancement)

SCANNER FEATURES

RW-3600 PRINTER CONTROLLER (Option)

PC Server Requirements

Controller Type

File Formats

External PC Server (PC not included must be purchased separately from appropriate vendor)

PC Requirements

Operating System

Processor

Monitor

Windows 2000 Professional SP4, Windows XP Professional SP2 or Window Vista: Business. Enterprise or Ultimate

Recommended: Intel Pentium 4

with 2 GHz or higher 2.0 or higher x 1 with 3.3V or 5V PCI Interface Slot auto adaptive, maximum load 5A Min. 2 GB for 49' printing/scanning

RAM Memory 19.68' or less: Min 1024 MB Hard Drive 20 GB free space

10/100Base-T Ethernet, TCP/IP Network Interface configuration

1024 x 768 (Recommended) TCP/IP, IPX/SPX, Ipr/Ipq, HTML, Network Protocol SMB (as of Windows 2000) Print Controller

2406WD: 6 ppm @A1/D size (LEF) 3 ppm @A0/E size(SEF) 2404WD: 4 ppm @A1/D size (LEF) 2 ppm @A0/E size (SEF)

Supported file formats: Standard: HP-GL, HP-GL2, HP-RTL, TIFF, DWG, Calcomp906/907, WMF, BMP CALS (1&2), T6X, CIT, PCX, RLC

Unix Support Redhat Linux 6.x-7.1 HP-UX 10.x/11.x Sun Solaris 2.6/7.x/8.x

SCO OpenServer 5.x (up to 5.06) From OS 8.6 - 10.4 Mac Support

· Contrast Setting

- · Reading Area Setting
- Continuous Input
- Mirror
- Invert
- Rotation
- Scan Modes
- Integrated Editor Scan-to-Folder
- Scan-to-Email
- · Scan-to-FTP • Scan-to-NCP
- Archiving & Retrieval
 Image Editing
- Change & View
- Add & Cut Merge
- Scan-to-Document Management System
- Preview Scans Full Screen

CONTROLLER OPTIONS

Scan ontion

DWG/DXF/DWF: Scan to DWF (w/scan option), Print DWG/DXF without AutoCad application True Adobe PostScript 3

CGM (Computer Graphics Metafile)



Adobe PostScript 3











Savin Five Dedrick Place, West Caldwell, NJ 07006

SAVINP is a registered trademark of Ricoh Americas Corporation. Windows® and Windows® 95/98/Me/NT4.0/2000/XP are registered trademarks of Microsoft Corporation. Macintosh®, Mac® OS and AppleTalk® are registered trademarks of Apple Computer, Inc. Adobe® and PostScript® are registered trademarks of Revolution. PCL® is a registered trademark of Hewlett-Packard Company. RPCS™ is a trademark of Ricoh Company, Ltd. All other trademarks are the property of their respective owners. Print speed may be affected by network, application or PC performance. Specifications and external appearances are subject to change without notice. Products are shown with optional features. Printed in U.S.A. on recycled paper. S2555